



Hôpitaux Universitaires

Genève

SWISS FOUNDATION FOR INNOVATION AND TRAINING IN SURGERY

Theoretical & hands-on course

Surgical approaches in cranio-maxillofacial surgery

Geneva, Switzerland, 21-22 May 2025

Course Director Professor Paolo Scolozzi



Prof. Paolo Scolozzi

Geneva University Hospitals (HUG)

Surgery department

Maxillofacial and oral surgery

WELCOME

Dear Colleagues,

I am delighted to invite you to the third course on approaches in cranio-maxillofacial surgery organized on May 21 and 22, 2025. We will be hosted by the SWISS Foundation for Innovation and Training in Surgery (SFITS), a multidisciplinary and modular platform designed to simulate real-life conditions and provide a secure and controlled training environment for professionals working in the operating room.

This course will teach the main surgical approaches used in cranio-maxillo-facial surgery in two ways. Comprehensive lectures will concentrate on detailing the step by step procedures. Practical sessions will teach the application of the different approaches, allowing you to progress at your own pace and with the personalized guidance of experienced instructors. Each exercise will also be supplemented by instructional videos.

On behalf of our team and our partners, we look forward to welcoming you and seeing you in Geneva.

Prof. Paolo Scolozzi

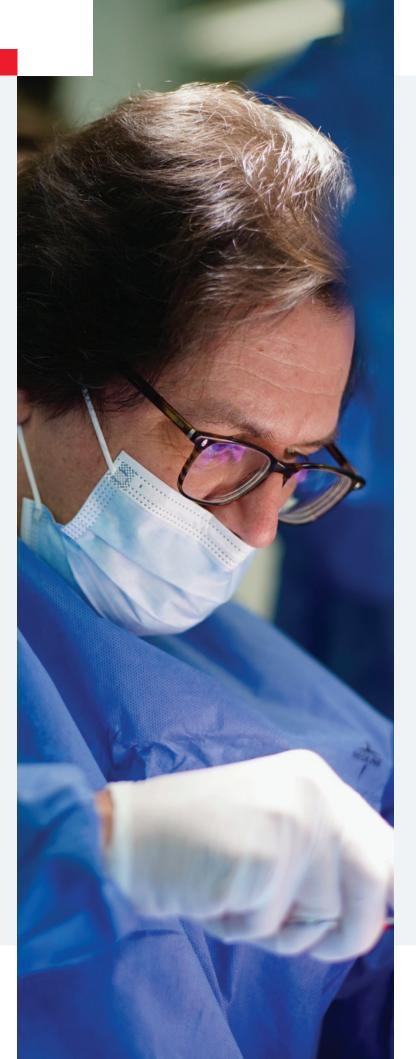
FACULTY



Giuseppe De Maria

Geneva University Hospitals (HUG)

Maxillofacial and oral surgery



DAY 1

Wednesday 21.05.2025

	08:00–08:45	Course registration		
	08:45–09:00	Welcome address, introduction of the faculty, course objectives	Paolo Scolozzi	
Module 1		Cranial and orbital approaches		
	09:00–09:30	Coronal approach	Paolo Scolozzi	
	09:30–10:00	Conjunctival approaches	Paolo Scolozzi	
	10:00–10:30	Upper and lower eyelid approaches	Paolo Scolozzi	
	10:30–11:00	Coffee break		
Module 2		Centrofacial approaches		
	11:00–11:30	Midfacial degloving approach	Giuseppe De Maria	
	11:30–12:00	Transfacial approaches	Giuseppe De Maria	
	12:00–12:30	Discussion	All	
	12:30–13:30	Lunch		
		Hands-on practical exercises		
		Cranial and orbital approaches		
Module 3	13:30–14:30	Coronal approach	Paolo Scolozzi	
	14:30–15:30	Conjunctival approaches	Paolo Scolozzi	
	15:30–16:30	Upper and lower eyelid approaches	Paolo Scolozzi	
	16:30–16:45	Coffee break		
		Centrofacial approaches (live demonstration)		
	16:45–17:15	Midfacial degloving approach	Giuseppe De Maria	
	17:15–17:45	Transfacial approaches	Giuseppe De Maria	
	17:45	End of the day	All	



DAY 2 Thursday 22.05.2025

		Laterofacial approaches	
	08:00–08:30	Preauricular approach	Paolo Scolozzi
	08:30–09:00	High submandibular approach (Modified Risdon approach)	Paolo Scolozzi
e 4	09:00–09:30	Retromandibular approach	Paolo Scolozzi
Module 4	09:30–10:00	Coffee break	
	10:00–10:30	Parotidal approaches	Giuseppe De Maria
	10:30–11:00	Bilateral submandibular approach	Giuseppe De Maria
	11:00–11:30	Discussion	All
	11:30–12:30	Lunch	
		Hands-on practical exercises	
		Hands-on practical exercises Laterofacial approaches	
	12:30–13:30	·	Paolo Scolozzi
Ð	12:30–13:30 13:30–14:30	Laterofacial approaches	Paolo Scolozzi Paolo Scolozzi
lodule 5		Laterofacial approaches Preauricular approach High submandibular approach	
Module 5	13:30–14:30	Laterofacial approaches Preauricular approach High submandibular approach (Modified Risdon approach)	Paolo Scolozzi
Module 5	13:30–14:30 14:30–15:30	Laterofacial approaches Preauricular approach High submandibular approach (Modified Risdon approach) Retromandibular approach	Paolo Scolozzi
Module 5	13:30–14:30 14:30–15:30 15:30–15:45	Laterofacial approaches Preauricular approach High submandibular approach (Modified Risdon approach) Retromandibular approach Coffee break	Paolo Scolozzi Paolo Scolozzi

ADVANCED

Date

21-22 May 2025

Course description

The aim of the course is to give the opportunity to all participants to grasp the main aspects of cranial anatomical dissection and cranio-maxillofacial surgery.

Before the course, you will receive the access to instructional videos of the surgical approaches recorded by Professor Scolozzi.

During the course, you will have the opportunity to practice these approaches and receive guidance and direct feedback from the faculty members.

After completing this two-day course, you will receive a certificate of attendance.

:=

- Two-day hands-on course on anatomical specimens
- Practical sessions with the personalized feedback from experienced instructors
- Comprehensive lectures with detailed step by step procedures
- Multimedia-learning with instructional videos
- Fully equipped and modern surgical training center

Accreditation

- Swiss Plastic Surgery
- Swiss Society of Oral-Maxillofacial Surgery

Language

French







Participation fees

including lunches and pedagogical material

HUG residents: free

External residents: CHF 1200.-

Please book your participation via the SFITS web application: Go to https://calendar.sfits.ch




or scan QR code



Please note the number of seats is limited. Registration will be taken in order of receipt.

Contact for more info: inscription@sfits.ch



Venue

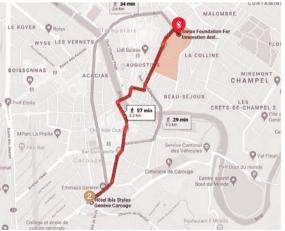


Innovation and Training in Surgery



Rue Gabrielle-Perret-Gentil 4, 1205 Geneva | +41 22 322 9100





Hotel recommandation

not included in the course fees

ibis Styles Genève Carouge Hotel Route De Saint Julien 3, 1227 Carouge

Please contact us for more information and special prices.



